

London Borough of Islington

Report to 30th September 2023

11 November 2023 apexgroup.com



Table of Contents

T	able of Contents	2
C	ontacts	3
F	und Manager Overview	4
lr	ndividual Manager Reviews	. 10
	Legal and General Investment Management (LGIM) – Overseas Equity Index Funds	. 10
	Schroders – Diversified Growth Fund (DGF)	. 11
	Polen Capital (formerly Columbia Threadneedle/BMO) – Global Emerging Market Growth a Income Fund	
	LCIV Global Equity Fund (Newton) – Global Active Equities	. 13
	LCIV Sustainable Equity Fund (RBC) – global equities	. 16
	M&G – Alpha Opportunities Fund	. 17
	Standard Life – Corporate Bond Fund	. 17
	Aviva Investors – Property – Lime Property Fund	. 19
	Columbia Threadneedle – Pooled Property Fund	. 21
	Franklin Templeton – Global Property Fund	. 23
	Hearthstone – UK Residential Property Fund	. 24
	Quinbrook – Low Carbon Power Fund and Net Zero Power Fund	. 26
	Pantheon – Infrastructure and Private Equity Funds	. 27
	Permira – Credit Solutions Senior Fund	. 27
	Churchill - Middle Market Senior Loan Fund	. 27
	Crescent – Credit Solutions Fund	. 28



Contacts

Karen Shackleton Senior Adviser +44 20 7079 1000

karen.shackleton@apexgroup-fs.com

Whilst care has been taken in compiling this document, no representation, warranty or undertaking (expressed or implied) is given and neither responsibility nor liability is accepted by Apex Group plc or any of its affiliates, their respective directors, consultants, employees and/or agents (together, "Protected Persons") as to the accuracy, efficacy or application of the information contained herein. The Protected Persons shall not be held liable for any use and / or reliance upon the results, opinions, estimates and/or findings contained herein which may be changed at any time without notice. Any prospective investor should take appropriate separate advice prior to making any investment. Nothing herein constitutes an invitation to make any type of investment. This document is intended for the person or company named and access by anyone else is unauthorised.

MJ Hudson's Investment Advisory business comprises the following companies: MJ Hudson Investment Advisers Limited (no. 4533331) and MJ Hudson Trustee Services Limited (no. 12799619), which are limited companies registered in England & Wales. Registered Office: 6th Floor, 125 London Wall, London, England, EC2Y 5AS. MJ Hudson Investment Advisers Limited (FRN 539747) is an Appointed Representatives of Khepri Advisers Limited (FRN 692447) which is Authorised and Regulated by the Financial Conduct Authority



Fund Manager Overview

Table 1 provides an overview of the external managers, in accordance with the Committee's terms of reference for monitoring managers.

TABLE 1:

MANAGER	LEAVERS, JOINERS AND DEPARTURE OF	PERFORMANCE	ASSETS UNDER
	KEY INDIVIDUALS		MANAGEMENT
Legal and General (passive equities)	Not reported by LGIM.	Funds are tracking as expected.	The pooled funds in which Islington pension fund invests have a combined assets under management of £4.79 billion at end September 2023.
Schroders (multi-asset diversified growth)	There were no team changes during Q3 2023. The Manager updated its Global Asset Allocation Committee in October.	Fund made a loss of -0.59% during the quarter and delivered a return of +1.47% p.a. over 3 years, -12.27% p.a. behind the target return.	Total AUM stood at £724.3 billion as at end September 2023, down from £726.5 billion as at end June 2023.
Polen Capital (active emerging equities)	No staff changes reported. During Q1 2023 the Columbia Threadneedle emerging markets team was sold to Polen Capital.	Underperformed the benchmark by -1.15% in the quarter to September 2023. The fund is behind over three years by -1.72% p.a.	Total AUM stood at approximately \$61bn as at end March 2023 (most recent data available).



MANAGER	LEAVERS, JOINERS AND DEPARTURE OF KEY INDIVIDUALS	PERFORMANCE	ASSETS UNDER MANAGEMENT
LCIV Global Equity Fund (Newton) (active global equities)	Following the departure of the lead portfolio manager, LCIV have downgraded their rating of the manager benchman and thereforms to "enhanced monitoring". An indepth review will take place in December 2023. Fund under benchman 2023 by three years underpear and thereform benchman benchman benchman depth review will take place in December 2023.	The LCIV Global Equity Fund underperformed its benchmark during Q3 2023 by -1.36%. Over three years the portfolio underperformed the benchmark by -0.37% and therefore under the performance target of benchmark +1.5% p.a. Over five years it remains ahead of the benchmark by +0.38% p.a.	At the end of Q3 2023, the London CIV sub- fund's assets under management were £528.0 million. London Borough of Islington owns 47.36% of the sub-fund.
LCIV Sustainable Equity Fund (RBC)	Team is stable but LCIV is concerned about the oversight of less experienced team members. A junior analyst left the firm just after quarter end.	Over Q3 2023 the fund made a return of -0.98%, and this underperformed the benchmark return of +0.56%. The one-year return was -1.37%, negative in absolute terms and behind the benchmark by -12.91%. The three-year return underperformed the benchmark by -6.40% p.a.	As at end September 2023 the sub-fund's value was £1,205 million. London Borough of Islington owns 13.67% of the sub-fund.



MANAGER	LEAVERS, JOINERS AND DEPARTURE OF KEY INDIVIDUALS	ASSETS UNDER MANAGEMENT	
M&G Alpha Opportunities Fund	Not reported by the manager.	The Fund made a return of +2.74% over Q3 2023, ahead of the target return by +0.66%. Over one year, the fund returned +11.86% which was ahead of the target return by +4.36%.	The fund size was £6,208 billion as at end September. London Borough of Islington's investment amounts to 1.32% of the fund.
Standard Life (corporate bonds)	There were nine joiners and 14 leavers during the quarter. Two Investment Managers have left the UK fixed income team and one new Investment Manager was hired into the fixed income team in Singapore.	The portfolio underperformed the benchmark return during the quarter by -0.07%, delivering an absolute return of +2.20%. Over three years, the fund was behind the benchmark return (by -0.29% p.a.) and behind the performance target of +0.80% p.a.	As at end September the fund's value was £2,218 million, up from £2,134 million as at end June. London Borough of Islington's holding of £67.3m stood at 3.0% of the total fund value.
Aviva (UK Property)	There were no joiners or leavers during the quarter	Underperformed against the gilt benchmark by -0.12% for the quarter to September 2023 and outperformed the benchmark over three years by +14.27% p.a., delivering a return of -0.32% p.a., net of fees.	The fund was valued at £2.99 billion as at end Q3 2023. London Borough of Islington owns 6.0% of the fund.



	MANAGER	LEAVERS, JOINERS AND DEPARTURE OF KEY INDIVIDUALS	PERFORMANCE	ASSETS UNDER MANAGEMENT
	Columbia Threadneedle	Not reported.	The fund outperformed the benchmark in Q3 2023, with a quarterly return of +0.23% compared with -0.42% for the benchmark. Over three years, the fund is outperforming the benchmark by +0.81% p.a.	Pooled fund has assets of £1.51 billion. London Borough of Islington owns 8.05% of the fund. This compares with 2018 when the fund owned just 4% of the fund.
	Franklin Templeton (global property)	Not reported.	The portfolio return over three years was +3.60% p.a., and so behind the target of 10% p.a. Over 5 years the fund is behind the benchmark by -0.82% p.a.	£1,124 billion of assets under management for the Franklin Templeton Group as at end September 2023.
	Hearthstone (UK residential property)	Verbal update to be given on termination and liquidation of the fund.	The fund underperformed the IPD UK All Property Index by -2.62% in Q3 2023. It is now behind the IPD benchmark over three years by -1.45% p.a. to end September 2023.	Fund was valued at £62.5m at end Q3 2023. London Borough of Islington owns 40.2% of the fund and is now in a redemption process.



	MANAGER	LEAVERS, JOINERS AND DEPARTURE OF KEY INDIVIDUALS	ASSETS UNDER MANAGEMENT	
i	Quinbrook (renewable energy nfrastructure)	Not reported.	For the three years to Q3 2023 the fund returned +16.85% p.a., and therefore was ahead of the annual target return of +12.00% p.a.	Net Assets were £602 million as at June 2023 (latest figures available).
	Pantheon Private Equity and nfrastructure Funds)	Not reported.	The private equity fund returned +11.99% p.a. over three years, and +2.62% p.a. over five years. The infrastructure fund returned +21.16% p.a. over three years to end September.	\$60.9bn of assets under management as at March 2023 (latest figures available).
1	Churchill (Middle Market Senior Loan Fund)	Not reported.	The fund has achieved a return of +6.94% for the quarter to 30 September 2023, outperforming the benchmark return of +1.23 Over 1-year, the fund is underperforming the absolute return target of 5% by -6.85%.	
	Crescent (Credit Solutions Fund)	Not reported.	The fund returned +7.17% over Q3 2023, outperforming the benchmark by +4.76%.	\$41 billion of assets under management as at March 2023. (latest figures available)

Source: Apex



Minor Concern

Major Concern



Individual Manager Reviews

Legal and General Investment Management (LGIM) – Overseas Equity Index Funds

Headline Comments: The three passive index funds (FTSE-RAFI Emerging Markets fund, MSCI World Low Carbon Target index fund, and the ESG Paris Aligned World Equity Fund) were within the expected tracking range, when compared with their respective benchmarks, in Q3 2023.

Mandate Summary: The London Borough of Islington invests in three of LGIM's index funds. The first is designed to match the total return on the FTSE-RAFI Emerging Markets Equity Index. The second is designed to match the total return on the MSCI World Low Carbon Target Index. The MSCI World Low Carbon Target is based on capitalisation weights but tilting away from companies with a high carbon footprint. In August 2022, the fund's passive UK equity mandate was transitioned into the third passive fund: the ESG Paris Aligned World Equity Fund. This fund is designed to match the total return on the Solactive Paris Aligned Index. It differs to the Low Carbon passive fund because it has a more ambitious goal of targeting net zero by 2050 in line with the Paris Agreement.

Performance Attribution: The three index funds tracked their respective benchmarks as expected, as shown in Table 2. The wider MSCI World Index returned -3.36%, compared with 0.52% for the MSCI World Low Carbon Index and -0.77% for the Solactive Paris Aligned World Index.

TABLE 2:

	Q3 2023 Fund	Q3 2023 Index	Tracking
FTSE – RAFI Emerging Markets	+3.32%	+3.37%	-0.05%
MSCI World Low Carbon Target	+0.51%	+0.52%	-0.01%
ESG Paris Aligned World Equity Fund	-0.29%	-0.77%	+0.48%

Source: LGIM

Portfolio Risk: The tracking errors over three years are all within expected ranges. The allocation of the portfolio, as at quarter end, was 49.65% to the MSCI World Low Carbon Target index fund, 41.10% to the ESG Paris Aligned World Equity Fund, and 9.25% allocated to the FTSE RAFI Emerging Markets index fund.

Staff Turnover/Organisation: Not reported by LGIM.



Schroders - Diversified Growth Fund (DGF)

Headline Comments: The DGF made a loss of -0.59% in Q3 2023, and in relative terms it underperformed the CPI + 5% target by -2.33% (as reported in the BNY performance report) and underperformed the cash + 4.5% target by -3.09% (this being the manager's preferred target since March 2022). Over three years, the fund is behind the CPI + 5% target return by -12.27% p.a.

Mandate Summary: The fund invests in a broad mix of growth assets and uses dynamic asset allocation over the full market cycle, with underlying investments in active, passive and external investment, as appropriate. The target for this fund changed on 1st April 2022 and is now the ICE BofA Sterling 3-Month Government Bill Index plus 4.5% per annum (before fees have been deducted) over a 5-7-year period. The manager aims to deliver capital growth and income, with a volatility of less than two-thirds the volatility of equities.

Performance Attribution: The DGF made a return of -0.59% in Q3 2023 while global equities (MSCI All Country World Index hedged to sterling) made a return of -2.6%. Over three years, the DGF delivered a return of +1.47% p.a.

In Q3 2023, equity positions detracted -0.4% to the total return, alternatives contributed +0.1%, credit and government debt detracted -1.0%, while cash and currency contributed +0.7% (figures are gross of fees).

Portfolio Risk: The portfolio is expected to exhibit less than two-thirds the volatility of equities over a full three to five-year market cycle. Over the past three years, the volatility of the fund was 6.8% compared to the three-year volatility of 15.5% in global equities (i.e., 43.9% of the volatility) which is in line with target.

Portfolio Characteristics: The fund had 71% in internally managed funds (up from last quarter), 3% in active bespoke solutions (down from last quarter), 4% in externally managed funds (down from last quarter), and 16% in passive funds (down from last quarter) with a residual balance in cash, 6% (the same as last quarter), as at end September 2023. In terms of asset class exposure, 33.9% was in equities, 23.4% was in alternatives and 37.0% in credit and government debt with the balance in cash.

Alternative assets include absolute return funds, property, insurance-linked securities, commodities, private equity, private credit, infrastructure debt and investment trusts.

Following the Managers change in stance in Q2 from gearing up for an imminent recession to an economic slowdown further in the future, it is now positioned for a soft-landing. The manager remains broadly neutral on most asset classes, with emphasis on opportunities in specific geographies or sub-sectors. It is also considering moving from a neutral to a positive stance on equities, believing that there is an opportunity towards year end, with recent market moves triggering a cheapening of equity valuations and stabilisation in rate volatility.



Schroders reported that the carbon intensity of the fund was 79.7% as at end Q3 2023 that of the comparator (a mix of equities, bonds, and alternative indices), although the manager notes that coverage is only at 69% of the portfolio (compared with 94% for the comparator). Using a Science Based Targets Initiative methodology, the portfolio temperature alignment stood at 2.55 degrees as at end September over a medium term horizon.

Organisation: There were no team changes during Q3 2023. Shortly after quarter end, the Manager updated its Global Asset Allocation Committee (GAAC). Philip Chandler, Head of UK Multi-Asset will join the GAAC as a voting member, and Joanna Kyrklund, Group CIO, will continue to manage and chair the GAAC but will no longer be a voting member.

Polen Capital (formerly Columbia Threadneedle/BMO) - Global Emerging Market Growth and Income Fund

Headline Comments: The portfolio made a return of +0.10% in Q3 2023, compared with the benchmark return of of +1.25%, an underperformance of -1.15%. Over one year the fund is behind the benchmark by -3.04%, and over three years it is trailing by -1.72% per annum (this is still a big improvement from last year when the portfolio was trailing the three year benchmark by -4.4% p.a.)

Mandate Summary: The manager invests in a selection of emerging market equities, with a quality and value, absolute return approach. The aim is to outperform the MSCI Emerging Markets Index by at least 3% p.a. over a three-to-five-year cycle.

Performance Attribution: The portfolio underperformed the index in the quarter. Overexposure in comparison to the benchmark to Russia (at points in the quarter, but no allocation as at quarter end) and cash contributed positively to performance, though overexposure to Uruguay and United States detracted from performance.

During the quarter, the largest positive contributors to the quarterly relative return came from Dlocal Ltd (+1.95% and the largest holding in the portfolio at 5.8%), Fpt Corp (+0.61%), and Mobile World Investment Corp (+0.53%). Companies which detracted most from performance included Wizz Air Holdings plc (-1.24%), Dino Polska Sa (-1.05%), and Las Vegas Sands Corp (-0.57%).

Portfolio Risk: Within the emerging markets portfolio there is a 20.0% allocation to non-benchmark countries (excluding the holding in Cash & Equivalents). The largest overweight country allocation in the emerging markets portfolio was Uruguay (+8.5% overweight). The most underweight country allocation was Taiwan (-5.6%). The manager also held 12.1% of the portfolio in four developed countries, compared with the benchmark's 1.7% in Hong Kong and 0.3% in United States.



Portfolio Characteristics: The largest absolute stock position was Dlocal Ltd Uruguay at 5.8% of the portfolio, while the largest absolute country position was China/HK and accounted for 30.8% of the portfolio.

As at end September, the portfolio had a 16.7% allocation to technology, below the benchmark allocation of 20.2%. The Manager states that its bottom-up stock selection process means it puts less emphasis on sector diversification, believing that it can reduce risk by only holding the highest conviction positions. It also states that the technology sector has a very broad range of underlying sub-industries.

The Manager looks to hold investments for 5 years, and states that it has a turnover of below 20%.

Staff Turnover/Organisation: not reported.

LCIV Global Equity Fund (Newton) - Global Active Equities

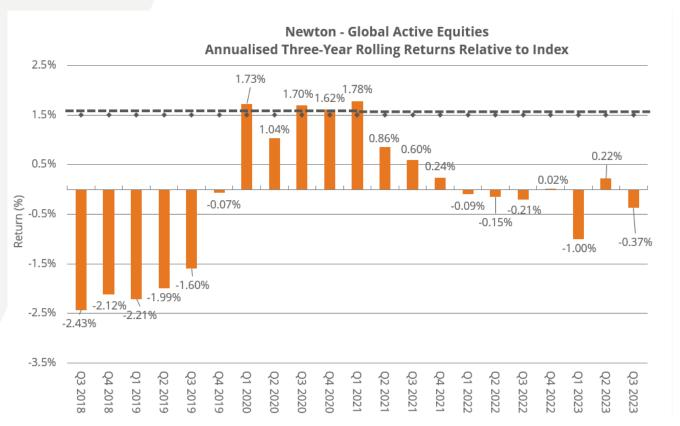
Headline Comments: The LCIV Global Equity Fund underperformed its benchmark during Q3 2023 by -1.36%. Over three years the portfolio underperformed the benchmark by -0.37% p.a. Over five years the manager is ahead of the benchmark return by +0.38% p.a.

Mandate Summary: An active global equity portfolio. Newton operates a thematic approach based on 12 key themes that they believe will impact the economy and industry. Some are broad themes that apply over the longer term; others are cyclical. Stock selection is based on the industry analysts' thematic recommendations. The objective of the fund since 22nd May 2017 is to outperform the FTSE All-World Index by +1.5% p.a. over rolling three-year periods, net of fees. The London CIV monitors this manager.

Performance Attribution: Chart 1 overleaf shows the three-year rolling returns of the portfolio relative to the benchmark (the orange bars) and compares this with the performance target, shown by the grey dotted line.



CHART 1:



Source: Apex; BNY Mellon

Chart 1 shows that the level of outperformance over three years has been falling since Q1 2021, when the fund was ahead of the benchmark by +1.78% p.a. By Q3 2023 the fund has now underperformed the benchmark over three years by -0.37% p.a. and is underperforming the performance objective by -1.87% p.a. (the performance objective is shown by the dotted line).

Positive contributions to the total return came from holdings such as Alphabet Inc (+0.44%), Eli Lilly & Company (+0.34%), and Universal Music Group (+0.29%). Negative contributions came from positioning in Apple (-0.39%), Samsung (-0.32%), and AlA Group (-0.31%).

In its peer group analysis, the London CIV reported that Newton is now delivering returns in line with the median over 3 years and over the longer term (7 years+); however, short term performance has been stronger, placing it in the top quartile over 1 year. Over the past three years the risk has been low relative to peers. The London CIV also noted that turnover on the strategy for the 12 months to end September has been 40%, compared with 34% in 2022 and 14% in 2021, which they consider to be at the high end of expectations. The manager has incurred higher turnover to respond to volatile and changing markets.



Portfolio Risk: The active risk on the portfolio stood at 2.99% as at quarter end, slightly lower than as at end June when it stood at 3.09%. The portfolio remains defensive, with the beta on the portfolio at end September standing at 0.98, unchanged from the previous quarter (if the market falls by -10% the portfolio can be expected to fall -9.8%).

At the end of Q3 2023, the London CIV sub-fund's assets under management were £528.0m, compared with £620.8m last quarter. London Borough of Islington now owns 47.36% of the subfund, having sold £90 million on 26 July 2023.

Portfolio Characteristics: The number of stocks in the portfolio stood at 57 as at quarter-end (down 1 from last quarter). The fund added three positions; Novo Nordisk, Saint Gobain, and Credicorp, and completed four sales; Altria Group, Swedbank, SSE and Dollar General.

The portfolio continues to be heavily weighted to Technology (an allocation of 27.0%), and remains overweight against the Benchmark. Financials is the second largest allocation (22.0%) and is also overweight against the benchmark.

The Manager typically envisages a holding period of between 3 to 5 years, though where long term thematic trends remain very supportive of investment case, a security may be held for a longer period.

In Q3 2023, LCIV reported that the Newton sub fund had a weighted average carbon intensity of 47% that of the benchmark index (the MSCI World Index). The highest contributor was Exelon Corporation (16.61% contribution to the weighted average carbon intensity) followed by Shell (15.3% contribution).

The Manager has a generally cautious view about companies in the oil and gas sector, and the outlook for energy companies, and has therefore been underweight in the sector for at least the last 10 years. Shell was the only energy holding in the LCIV portfolio until Q1 2022 when Exelon was added.

London CIV has announced that the Global Equity Fund has been downgraded to "Enhanced Monitoring" following the departure of the lead portfolio Manager. There are concerns that the new management team may introduce significant changes to the investment process. The new team took full responsibility for the portfolio in September. LCIV plan to carry out a full in-depth review of the Sub-fund in December, and this will be shared with investors in Q1 2024.

Staff Turnover: None reported by LCIV for Q3 2023.



LCIV Sustainable Equity Fund (RBC) – global equities

Headline Comments: Over Q3 2023 the fund made a return of -0.98%. This underperformed the benchmark return by -1.54%. The one-year return was -1.37%, negative in absolute terms and behind the benchmark by -12.91%. The three-year underperformance was -6.40% p.a. against the benchmark. Islington's investment makes up 13.67% of the total London CIV sub-fund.

Mandate Summary: A global equities fund that considers environmental, social and governance factors. The fund aims to deliver, over the long term, a carbon footprint which is lower than that of the MSCI World Index Net (Total Return). The fund also aims to achieve capital growth by outperforming the MSCI World Index Net (Total Return) by 2% per annum net of fees annualised over rolling three-year periods.

Performance Attribution: With continued market uncertainty, the fund has underperformed the benchmark in Q3 2023, and has made a loss for the quarter in absolute terms. The portfolio has overweight allocations to the Consumer Staples, Communication Services, Industrials, Consumer Discretionary, Energy, and Health Care sectors. Over the quarter the largest contributors to return included Alphabet Inc (+0.51%), Unitedhealth Group (+0.47%), and EOG Resources (+0.46%). The largest detractors include positioning in Adyen (-0.96%), Estee Lauder (-0.42%), and AIA Group (-0.42%).

The London CIV is now comparing managers against their peer group and reported that RBC is performing well over the long term (7 years +). However, the short- and medium-term has been challenging, ranking in the third or fourth quartile for all periods that it tracks up to 5-years.

Portfolio Characteristics: As at end of September 2023 the fund had 39 holdings (one up from last quarter) across 12 countries. The active risk of the fund was 3.29%, slightly higher than Newton.

London CIV report that the fund continues to favour quality companies with low gearing.

In Q3 2023, LCIV reported that the RBC sub fund had a weighted average carbon intensity of 70% that of the benchmark index (the MSCI World Index) which is slightly up from last quarter (when it was 69%). The highest contributors were InterContinental Hotels Group (excluding this holding from the portfolio would reduce the weighted average carbon intensity by 16.31%), Equinor ASA (10.29%) and First Quantum Minerals (5.85%)

In June, London CIV completed a full due diligence review of the manager. 'Resourcing' now has an amber rating and 'Cost transparency/Value for Money' has a red rating, reflecting concerns about the investment team and performance. Somewhat surprisingly, London CIV has kept the overall rating as "normal monitoring" because they believe the manager can reverse the trend and deliver improved returns in future.



M&G - Alpha Opportunities Fund

Headline Comments: During Q3 2023 the M&G Alpha Opportunities Fund made a return of +2.74%, outperforming the benchmark return of +2.08%. Over one year it is outperforming the benchmark (cash plus 3.5%) by +4.36%.

Mandate Summary: A Multi Asset Credit fund, in which M&G aims to take advantage of opportunities in public and private credit markets by identifying fundamental value across securities and credit asset classes, funded with proceeds from the equity protection strategy which matured in 2021. In periods when the fund is not being sufficiently compensated for taking risk, the manager seeks to protect capital through allocating to low-risk asset classes. The objective of the fund is to deliver a total return of SONIA/one-month Euribor plus 3-5% gross of fees p.a. over a market cycle.

Performance Attribution: During the quarter, the fund made a return of +2.74% compared to the benchmark return (one month Libor plus 3.5% being used in Northern Trust's performance analysis) of +2.08%. Exposure to financial corporate bonds was the top contributor, with industrial corporate bonds also performing well. There were no detractors over the quarter. Over one year, the fund is outperforming the target return by +4.36% p.a.

Portfolio Characteristics: The largest allocations in the portfolio were to Industrials (28%), Financials (27%), and Cash & Derivatives (17%). 36% of the portfolio was rated BB* or below. The Manager continued to reduce overall exposure to selective high yield names as a result of lack of issuance supressing spreads. It also found a source of value in financial bonds and real estate over other sectors.

In terms of outlook, the Manager feels that, while fairly priced, the biggest risk to most fixed income asset classes is central bank policy error, as restrictive monetary policy begins to weigh on economic activity.

As at end September, the weighted average carbon intensity (WACI) of the portfolio was 34% of the WACI of a benchmark index, with 73% of the portfolio being measured where data was available (compared with 88% coverage for the benchmark).

Standard Life - Corporate Bond Fund

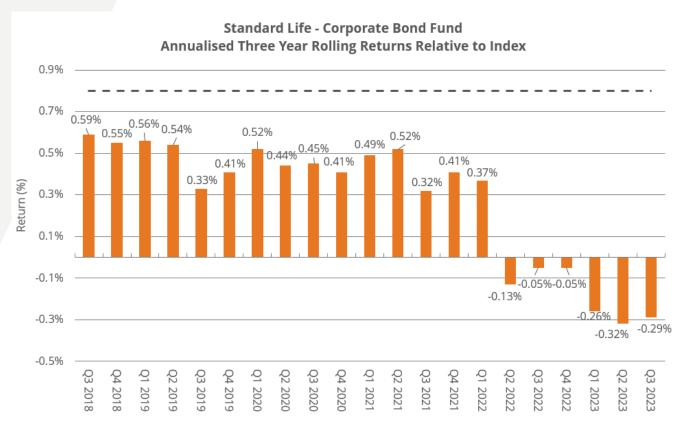
Headline Comments: The portfolio underperformed the benchmark return during the quarter by -0.07% and made an absolute return of +2.20%. Over three years, the fund was behind the benchmark return (by -0.29% p.a.) for the sixth consecutive quarter since inception and behind the performance target of benchmark +0.80% p.a.

Mandate Summary: The objective of the fund is to outperform the iBoxx Sterling Non-Gilt Index (a UK investment grade bond index) by +0.8% p.a. over rolling three-year periods.



Performance Attribution: Chart 2 shows the three-year performance of the Corporate Bond Fund compared to the Index, over the past five years. This shows that the fund is now behind the benchmark over three years, as well as behind the performance objective (shown by the dotted line in Chart 2).

CHART 2:



Source: Apex; BNY Mellon

Over three years, the portfolio has returned -6.25% p.a. net of fees, compared to the benchmark return of -5.96% p.a.

Portfolio Risk: The largest holding in the portfolio at quarter-end was UK Government bonds 0.625% at 1.2% of the portfolio.

Portfolio Characteristics: The value of Standard Life's total pooled fund at end September 2023 stood at £2,218 million. London Borough of Islington's holding of £67.3m stood at 3.0% of the total fund value. This allocation is being gradually drawn down to fund the infrastructure investments.



Staff Turnover: There were nine joiners and 14 leavers during the quarter. There were two Investment Manager departures from the UK fixed income group, and one new Investment Manager hired for the fixed income team in Singapore.

Aviva Investors - Property - Lime Property Fund

Headline Comments: The Lime Fund made a loss of -2.36%. It underperformed the benchmark return by -0.12% in Q3. Over three years, the fund is ahead of the benchmark return by +14.27% p.a., but over one-year underperformed by -9.46%. It is ahead of the benchmark since inception in October 2004, by 1.94% p.a.

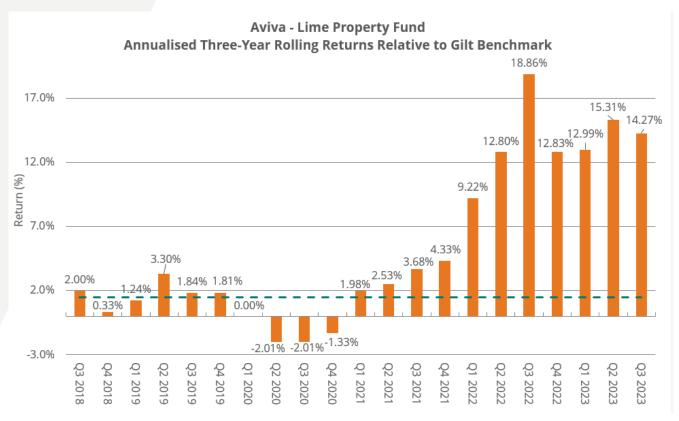
Mandate Summary: An actively managed UK pooled property portfolio, the Lime Fund invests in a range of property assets including healthcare, education, libraries, offices and retail. The objective of the fund is to outperform a UK gilt benchmark, constructed of an equally weighted combination of the FTSE 5-15 Years Gilt Index and the FTSE 15 Years+ Gilt Index, by +1.5% p.a., over three-year rolling periods.

Performance Attribution: The fund's Q3 2023 return was attributed by Aviva to -2.54% capital return and +1.06% income return.

Over three years, the fund has returned -0.32% p.a., ahead of the gilt benchmark of -14.59% p.a., and ahead of its outperformance target of +1.5% p.a., as can be seen in Chart 3. However, it is worth noting that the 3-year absolute return is much lower than was seen a year ago (when it was +8.7%).



CHART 3:



Source: Apex; BNY Mellon

Portfolio Risk: within the MSCI quarterly index of UK real estate funds, the Lime Fund is the least volatile fund over ten years. There were no acquisitions over the quarter and three sales. It is worth noting that, as at 30th June, redemption requests amounted to £470 million (or 15.7% of the value of the fund).

The average unexpired lease term was 20.78 years as at end September 2023. 11.1% of the portfolio's lease exposure in properties is in 30+ year leases, the largest sector exposure remains offices at 25.60% (proportion of current rent), and the number of assets in the portfolio is 82. The weighted average tenant credit quality rating of the Lime Fund remained at BBB+ this quarter.

Portfolio Characteristics: As at September 2023, the Lime Fund had £2.99 billion of assets under management, a decrease of -£86 million from the previous quarter end reflecting the fall in capital value. London Borough of Islington's investment represents 6.0% of the total fund.

Staff Turnover/Organisation: There were no joiners or leavers during Q3.



Columbia Threadneedle - Pooled Property Fund

Headline Comments: The fund delivered a positive absolute return and outperformed the benchmark in Q3 2023, with a quarterly return of +0.23% compared to the benchmark return of -0.42%. Over three years, the fund outperformed the benchmark by +0.81% p.a.

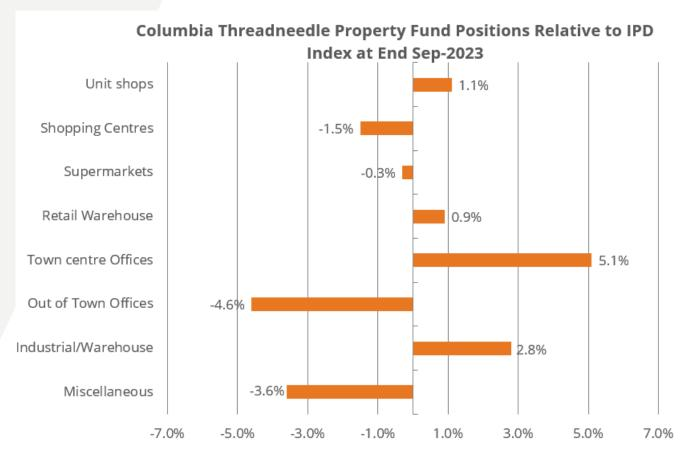
The Manager wrote to investors shortly after quarter end to notify that the redemption deferral procedure that has been in place for the last 12 months will be extended until further notice.

Mandate Summary: An actively managed UK commercial property portfolio, the Columbia Threadneedle Pooled Property Fund invests in a diversified, multi-sector portfolio of UK property assets. Historically, the performance objective has been to outperform the AREF/IPD All Balanced – Weighted Average (PPFI) Index by at least 1.0% p.a., net of fees, on a rolling three-year basis. However, during Q2 2023 the manager amended their performance target to be outperformance on their quarterly benchmark over three years (i.e. losing the 1% per annum outperformance target).

Portfolio Risk: Chart 4 shows the relative positioning of the fund compared with the benchmark.



CHART 4:



Source: Apex; Columbia Threadneedle

During the quarter, the fund made no acquisitions and one sale. The cash balance at end September was 3.2%, compared with an average cash allocation of 5.7% for the peer group benchmark. The Manager states that it continues to monitor liquidity closely as a means of protecting the fund against the prevailing market volatility.

Performance Attribution: The fund outperformed the benchmark in Q3 2023, with a quarterly return of +0.23% compared to -0.42%. Over 1-year the fund outperformed the benchmark by +2.26%. The fund is now outperforming the benchmark over three years by +0.81%.

Portfolio Characteristics: As at end September 2023, the fund was valued at £1.51bn, a decrease of £5m from the fund's value in June 2023. London Borough of Islington's investment represented 8.05% of the fund.

Staff Turnover: Not reported at the time of going to print.



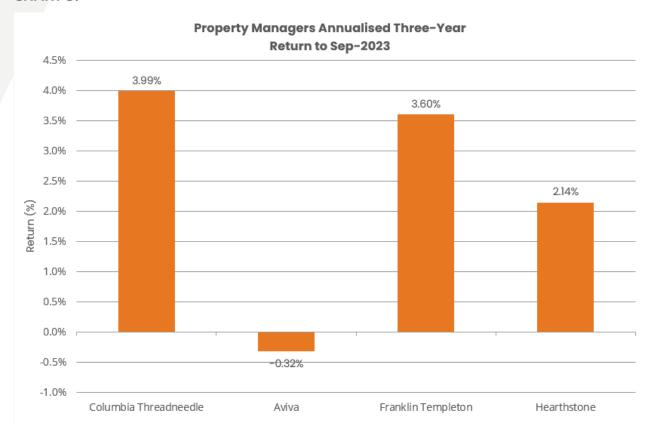
Franklin Templeton - Global Property Fund

Headline Comments: This is a long-term investment and as such a longer-term assessment of performance is recommended. There are now three funds in which London Borough of Islington invests. The portfolio in aggregate underperformed the absolute return benchmark of 10% p.a. over three years by -6.40% p.a.

Mandate Summary: Three global private real estate fund of funds investing in sub-funds. The performance objective is an absolute return benchmark over the long term of 10% p.a.

Performance Attribution: Over the three years to September 2023, Franklin Templeton ranks second out of the property managers for performance. Chart 5 compares their annualised three-year performance, net of fees.

CHART 5:



Source: Apex

Portfolio Risk: Fund I continues to be in its harvesting phase. Ten of the underlying Funds in the portfolio have now been fully realised, with four remaining, and total distributions to date have



been US\$503.6 million, or 138% of total Fund equity. Overall, the manager reported that the return on this fund has exceeded the target return, to date.

The largest remaining allocation in Fund I is to the US (83% of funds invested), followed by Europe (17%). As the fund distributes, the geographic exposure is likely to become increasingly concentrated.

Information on Fund II and III was not available at the time of going to print. For reference, the Q2 update is shown below:

Fund II is fully invested in a diverse mix of property sectors including office and retail uses. As at end June 2023, 87.0% of committed capital had been distributed and there now remain six active underlying holdings. Leverage remains at 53% for the quarter to June 2023. The manager notes that the pandemic followed by the dramatic increase in interest rates has led to some delays in implementing business plans. However, the return has exceeded the original return target, to date.

The largest geographic allocation in Fund II is to Europe (62% of funds invested), followed by the US (29%), and Asia (9%).

Fund III continues to invest in a diverse mix of property sectors including residential, retail, industrial and office uses. The portfolio consists of five investments, two having been realised. There was no change to the total distributions made over the period, and no new investments or realisations. The portfolio is allocated 61% to Europe and 39% to the US.

Staff Turnover/Organisation: Not reported at the time of going to print.

Hearthstone - UK Residential Property Fund

Headline Comments: The portfolio underperformed the benchmark for the quarter ending September 2023 by -2.26%, and is underperforming over three years by -1.45% p.a. A phased redemption of this fund was negotiated with the manager during Q2 2023.

Shortly after Q3 quarter end, the Manager obtained approval from the FCA to terminate and liquidate the fund. This termination will be effective from 1st December 2023, and an initial distribution is planned from the c.£5 million cash available in the fund in early December on a pro rata basis to all investors. The exact distribution to Islington is likely to be confirmed during November 2023.

Mandate Summary: The fund invests in private rented sector housing across the UK and aims to outperform the LSL Acadametrics House Price Index (note that this excludes income), as well as providing an additional income return. The benchmark used by BNY Mellon is the IPD UK All Property Monthly Index.



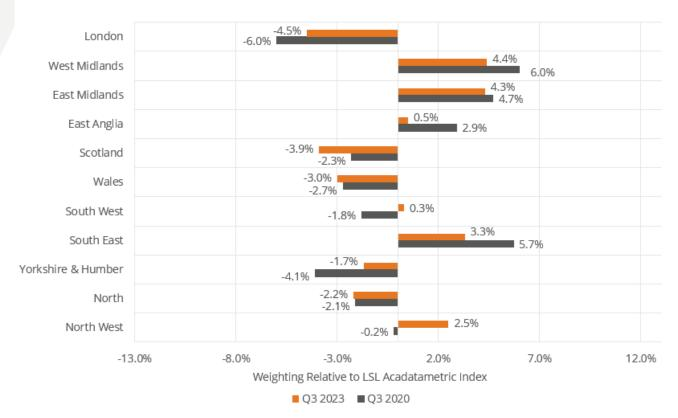
Performance Attribution: The fund underperformed the IPD index over the three years to September 2023 by -1.45% p.a., returning +2.14% p.a. versus the index return of +3.59% p.a. The manager has underperformed over 5 years by -0.25% p.a. The gross yield on the portfolio as at end September 2023 was 5.12%. Adjusting for voids and property management/maintenance costs, however, the yield on the portfolio falls to 3.6%.

Portfolio Risk: The cash and liquid instruments on the fund stood at 8.31% (£5.2 million), which is 3.65% lower than at the end of June 2023. To date the manager has successfully met three redemptions, 2 of which were of £500,000 each, and a third redemption of £2,000,000. There were no further redemptions during Q3 2023.

Chart 6 compares the regional bets in the portfolio in Q3 2023 (orange bars) with the regional bets three years ago, in Q3 2020 (grey bars).

CHART 6:





Source: Apex; Hearthstone

Portfolio Characteristics: By value, the fund has an 8% allocation to detached houses, 34% allocated to flats, 31% in terraced accommodation and 27% in semi-detached.



As at end September there were 222 properties in the portfolio and the fund stood at £62.5 million. London Borough of Islington's investment represents 40.2% of the fund. This compares with 72% at the start of this mandate in 2013.

Organisation and Staff Turnover: There were no joiners or leavers during the quarter to September 2023.

Quinbrook - Low Carbon Power Fund and Net Zero Power Fund

Headline Comments: Performance for the year to 30th September 2023 was negative at -7.95%, and underperforming the target return of +12.00%. Over three years, the fund returned +16.85% p.a. and therefore was ahead of the target by +4.85% p.a.

Mandate Summary: The Low Carbon Power Fund invests in renewable energy and low carbon assets across the UK, US and Australia as well as selected OECD countries. The fund expected to make between 10 and 20 investments in its lifetime and targets a net return of 12% per annum. The fund held a final closing in February 2019 with approximately \$730 million committed by 15 limited partners and has now reached the end of its investment phase. Islington subsequently committed \$100m to Quinbrook's Net Zero Power Fund on 25 August 2023. This fund also invests in the UK, US and Australia with an emphasis on net zero transition and a target net return of 12% p.a. over a 5-8 year holding period.

Portfolio Characteristics: information on the Low Carbon Power Fund was not available at the time of going to print. A verbal update will be provided at the meeting.

The Net Zero Power Fund was 62% drawn as at end September. The target fund size is \$2 billion by March 2024. The fund is seeking large scale solar assets, decarbonisation data centres, sequencers and battery storage across the UK, US, and Australia.

Carbon emission measurement: the manager takes scope 3 emissions into account when assessing new opportunities. This means that emissions can look high during the construction phase (logistics and trucking emissions). However, when investments reach the production phase, the scope 3 emissions are significantly less. The manager notes that not all asset managers take scope 3 into account which can present comparison issues. However, they believe that this is the correct way to measure the real world impact. They are seeking assets which align to a net zero pathway.

Organisation: Not reported at the time of going to print.



Pantheon – Infrastructure and Private Equity Funds

Headline Comments: Over three years the return on the private equity fund was +11.99% per annum. This compares with a three-year return on listed global equities of +11.10% per annum. The three-year return on the infrastructure fund was +21.16% versus the absolute return target of 10%.

Mandate Summary: As at 30th September 2023, London Borough of Islington have made total commitments of £106.8m across five Pantheon strategies including two US primary funds, two global secondary funds and one global infrastructure fund. In October 2023, London Borough of Islington committed £83.6m / \$100m to the Pantheon's latest Global Infrastructure Fund, Pantheon Global Infrastructure Fund IV (PGIF IV).

Portfolio Characteristics: The net internal rate of return (IRR) at 30th September 2023 across all strategies (excluding PGIF IV) was 11.3%, with a net multiple of 1.50x. Over the quarter, there was one drawdown of £1,059,883 from PGIF III and one distribution from PUSA VII Ltd totalling £28,676.

Overall, the programme's rolled for cash valuation at Q3 2023 was £77.9m, up 5.5% from £73.7m at Q2 2023. It is worth noting that this uplift was caused by the in-period foreign exchange movement and it does not reflect any uplift in underlying asset values.

Permira - Credit Solutions Senior Fund

Headline Comments: The Permira Credit Solutions V ("PCS5") is a new allocation for the London Borough of Islington and part of the private debt allocation. To 30 June 2023 the fund had closed commitments of £3.6 billion (€4.2 bn) and had made a total of 13 investments equalling 46.1% invested. No defaults have been reported.

Churchill - Middle Market Senior Loan Fund

Headline Comments: The Churchill Middle Market Senior Loan Fund IV is part of the new private debt allocation. As at end September 2023, it has six investments totalling £57.9 million. The portfolio has a weighted average net total leverage of 4.7x and a weighted average company EBITDA of- USD 65 million. The fund has achieved a return of -1.85% for the year to 30 September 2023, underperforming the absolute target return of +5.00% by -6.85%, although like other private markets investments, performance should normally be assessed over a longer (3-year) time-period. No defaults have been reported.



Crescent - Credit Solutions Fund

Headline Comments: The Crescent Credit Solutions Fund VIII is part of the new private debt allocation. The fund has achieved a return of +7.17% for the quarter to 30 September 2023, outperforming the benchmark return of +2.41% by +4.76%, although like other private markets investments, performance should normally be assessed over a longer (3-year) time-period.

Karen Shackleton Senior Advisor, Apex 7th November 2023